SKYPE VOICE OVER IP - SOFTWARE VULNERABILITIES TECHNIQUES & METHODS - ZERO DAY EXPLOITATION 2011

1. (Overview) Authors of the Skype Exploitation White-Paper

- 1.1 Pim J.F. Campers
- 1.2 Benjamin Kunz Mejri

2. (Preface) Information around the White-Paper & Skype

- 2.1 Infomercial

3. (Overview) Published Skype Vulnerabilities 2004-2010

- 3.1 URI Handler Skype Vulnerabilities
- 3.2 Denial of Service Skype Vulnerabilities
- 3.3 Creation & Deletion Skype Vulnerabilities
- 3.4 Buffer Overflow Skype Vulnerabilities

4. (How 2 Exploit & Detect?)

- 4.1 How to detect own Skype 0-day vulnerabilities?
- 4.2 How to exploit skype 0-day vulnerabilities out of the box?
 - 4.2.1 Client Side Exploitation Map (Remote)
 - 4.2.2 Server-Side 1 Exploitation Map (Remote & Local)
 - 4.2.3 Server-Side 2 Exploitation Map (Remote & Local)
 - 4.2.4 Pointer Exploitation Map (Local)
 - 4.2.5 Exchange Buffer Overflow Map (Remote & Local)
 - 4.2.7 Denial of Service Map (Local to Remote)

5.(Main Presentation) Presentation of own 0 day Skype Vulnerabilities

- 5.6 Skype v5.3.x v2.2.x v5.2.x Denial of Service Vulnerability
- 5.2 Skype 5.3.x 2.2.x 5.2.x Persistent Software Vulnerability
- 5.1 Skype 5.3.x 2.2.x 5.2.x Persistent Profile XSS Vulnerability
- 5.5 Skype v5.2.x and v5.3.x Memory Corruption Vulnerability
- 5.3 Skype v5.3.x Transfer Standby Buffer Overflow Vulnerability

6. Skype Security & Time-Lines

- 6.1 Response, Fix/Patch > Time-Line

7. (Review) Security Session Videos

- 6.1 Skype (VoIP) Denial of Service Vulnerability.wmv [HD]
- 6.2 Skype (VoIP) Persistent Profile XSS Vulnerability [HD]
- 6.3 Skype (VoIP) [Pointer Bug] Memory Corruption [HD]

8. Credits & Infomercial

- 8.1 Vulnerability Laboratory

1. AUTHORS OF THE SECURITY SKYPE WHITE-PAPER

1.1 Pim J. F. Campers (24) has worked around five years in the IT Security sector. It began as a hobby, but after high school, he decided to expand his experience in the area of IT Security. His specialties are security checks on web applications, server and client applications, underground economy, bypass/crack filters or walls & risk/threat analysis. He currently works closely with academia and high class software manufacturers and companies.

Pim has joined the "<u>Global Evolution</u>" Research Team 2007. From 2010 to 2011, Pim J.C. and Benjamin M. (Research Team) identified over 300 zero day vulnerabilities in well known products from companies such as DELL, Mozilla, Kaspersky, McAfee, Google, Cyberoam, Safari, Bitdefender, Asterisk, Telecom, PBX & SonicWall. In 2010 he founded the company "Evolution Security" with Benjamin K.M.. After the firm's establishment arose the european <u>Vulnerability Lab</u> as the legal european initiative for vulnerability researchers, analysts, penetration testers, and serious hacker groups. Pim is also the co-leader of the european <u>Wargaming</u> + Vulnerability-Lab Research Team & have a lot of stable references by solved events or contests like ePost SecCup, SCS2, EH2008, HAR2009, Da-op3n & exclusive zero-day exploitation sessions/releases.

1.2 Benjamin Kunz M.(28) is active as a penetration tester and security analyst for private and public security firms, hosting entities, banks, isp(telecom) and ips. His specialties are security checks(penetrationtests) on services, software, applications, malware analysis, underground economy, military intelligence/cyberwar, reverse engineering, lectures and workshops about IT Security. During his work as a penetration tester and vulnerability researcher, many open- or closed source applications, software and services were formed more secure. In 1997, Benjamin K.M. founded a non-commercial and independent security research group called, "Global Evolution -Security Research Group" which is still active today. From 2010 to 2011, Benjamin M. and Pim C. (Research Team) identified over 300 zero day vulnerabilities in well known products from companies such as DELL, Barracuda, Mozilla, Kaspersky, McAfee, Google, Cyberoam, Safari, Bitdefender, Asterisk, Telecom, PBX & SonicWall. In 2010 he founded the company "Evolution Security". After the firm's establishment arose the Vulnerability Lab as the legal european initiative for vulnerability researchers, analysts, penetration testers, and serious hacker groups. Ben is also the leader of the Contest + Vulnerability-Lab Research Team. He have a lot of stable references by solved events or contests like ePost SecCup, SCS2, EH2008, Har2009, Da-op3n & exclusive zeroday exploitation sessions/releases.

2. INFOMERCIAL ON SKYPE

Skype is a software application that allows users to make voice and video calls and chats over the Internet. Calls to other users within the Skype service are free, while calls to both traditional landline telephones and mobile phones can be made for a fee using a debit-based user account system. Skype has also become popular for its additional features which include instant messaging, file transfer, and video conferencing. Skype has 663 million registered users as of 2010. The network is operated by Skype Limited, which has its headquarters in Luxembourg. Most of the development team and 44% of the overall employees of Skype are situated in the offices of Tallinn and Tartu, Estonia. In April 2011 Microsoft bought the skype company. Skype is now a official Microsoft Company.

The Skype Team provids an own security team for special software issues. "<u>Vulnerability-lab.com</u> is in no way affiliated with Skype, does not work with Skype and cannot provide any conduit to them. Any vulnerabilities to be reported to Skype should follow the process as detailed on their website.

www.skype.com

3. OVERVIEW PUBLIC SKYPE VULNERABILITIES

Let's have a look on the last Microsoft Skype software vulnerabilities. We split the categories into 4 classes: URI Handler Bugs, Creation + Deletion Misconfigurations, Denial of Service & Buffer Overflows to give an overview of older bugs/vulnerabilities.

3.1 URI Handler Vulnerabilities on Skype

<u>Skype URI Handler Input Validation Vulnerability</u> - 2010 <u>Skype File URI Security Bypass Code Execution Vulnerability</u> - 2008 <u>Skype skype4com URI Handler Remote Heap Corruption Vulnerability</u> - 2007 <u>Skype "callto:" URI Handler Buffer Overflow</u> – 2004

Example: HACK Description: Allows an attacker to execute malicious content via skype message board on clicks.

Example: http://www.example.com/?foo="><script>document.='http://11.133.0.7';</script> Description: Client-Side XSS attack that allows an attacker to redirect a MacOS user via message board.

Bypass Example: %20%20%20%20%20%20%20?foo=%22%3E%22%3C%69%66%72%61%6D %65%20%73%72%63%3D%68%74%74%70%3A%2F%2F%76%75%6C%6E%2D%6C%61%62%2E %63%6F%6D%3E

Description: Client-Side XSS attack that allows to bypass the older software filter with HEX URL Value.

Example: callto:"><script>document.='http://11.133.0.7';</script> **Description**: Client-Side link spoofing attack allows to redirect victims, execute malware & script code

3.2 Denial of Service Vulnerabilities on Skype

Skype Client for Mac Chat Unicode Denial of Service Vulnerability 2010

Example: Mathematical Alphanumeric Symbols (1D400-1D7FF)

Description: After recieving a message the client freeze itself & the user in unable to get new messages.

3.3 Creation & Deletion Vulnerabilities on Skype

<u>Skype URI Processing Arbitrary XML File Deletion Vulnerability</u> – 2009 <u>Skype Linux Insecure Temporary File Creation</u> – 2005

Create Example:

strace -e trace=open skype
open("/home/vulnerability-lab/image.jpg", O_RDONLY\O_LARGEFILE) = 21 // Picture by User
open("/tmp/skype_profile.jpg", O_WRONLY\O_CREAT\O_TRUNC\O_LARGEFILE, 0666) = 23 // Insecure
temporary file creation (it should use O_EXCL or O_NOFOLLOW flag)
Log: In -s file_to_overwrite /tmp/skype_profile.jpg
Description_Dusplayers and in multi-second user theorem and user theorem to be a state of the multi-second user theorem.

Description: Bug located in multi-user environment because usually /tmp directory is "world-writable"

Delete Example:

Description: undocumented 'save_pxml' command that upon clicking will trigger the deletion of an arbitrary attacker specified XML file. (Extras Plugin!)

3.4 Parse Buffer Overflow Vulnerabilities on Skype

Skype M/VLD Parse Integer Buffer Overflow Vulnerability - 2005

Example:

 | Object Counter*
 | M objects

 | M (VLD)
 | (VLD)

 * The first number in the packet is the amount of forthcoming objects!

Description: The overflow occurs when M is greater than **0x40000000**: e. g. when **M=0x40000010**, **HeapAlloc(0x40)** is called, but up to **0x40000010** objects are effectively read in the packet and written into memory.

4. HOW 2 EXPLOIT & Detect?

On this section of the white paper we will explain "how to find a way to exploit the software". Everybody knows it's not that easy to declare vulnerabilitiess & bugs on the skype voip software ... or everybody keeps his material private on his own. Like you can see on the securityfocus list there are not much or tricky vulnerabilities listed ... <u>http://www.securiteam.com/products/S/Skype.html</u>

4.1 How to detect own Skype Vulnerabilities?

Skype is not easy to hack as the most people out there know. After our research tour through the Skype VOIP software & modules our group discovered 6 new security vulnerabilities. The most detected bugs are on software nodes like internal modules & overall levels/forms. To detect this type of vulnerabilities is not that easy, the attacker mostly needs to find a specific node on the software were script-code or commands are executed. After detection of such a vulnerability the attacker also needs to verify that the bug is remotely exploitable because a lot of them just locally exploitable.

- 1. Find/Detect/Identify Bug/Vulnerability
- 2. Analyse Bug/Vulnerability
- 3. Verify Vulnerability (Remote/Local)
- 4. Exploitation (PoC)

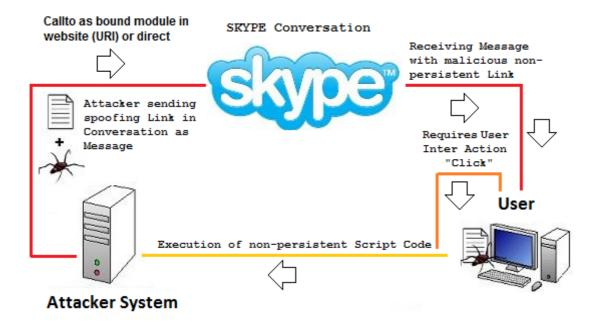
From the search, find/detect & verify to the ending exploitation is a long way. In the next section we will show the attack models & how the exploitation out of the box works. Attackers have to think innovatively & creatively on the identification process. Very often the bugs are located on in a specific module but just get displayed in a third, to trigger/exploit this kind of bugs is very hard.

4.2 How to exploit own Skype Vulnerabilities (Out of the Box!)?

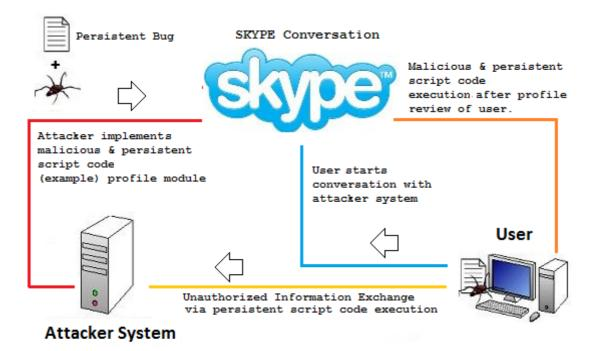
The following attack model describes the client site attacks on the famous Skype software.

4.2.1

CLIENT SIDE SKYPE EXPLOITATION (Remote & Local)

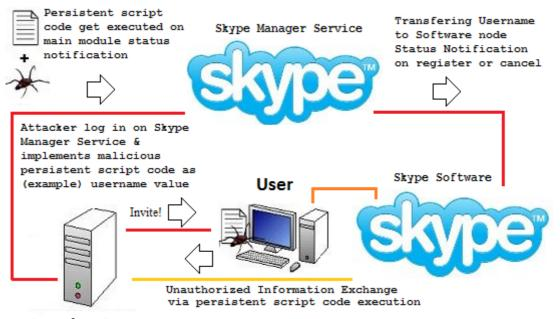


PERSISTENT SCRIPTCODE INJECTION #1 SKYPE EXPLOITATION (Remote & Local)



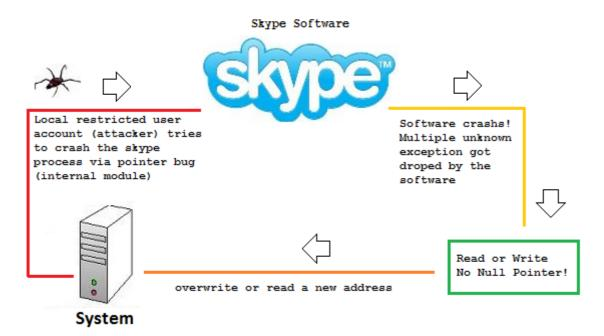
4.2.3

PERSISTENT SCRIPTCODE INJECTION #2 SKYPE EXPLOITATION (Remote & Local)



Attacker System

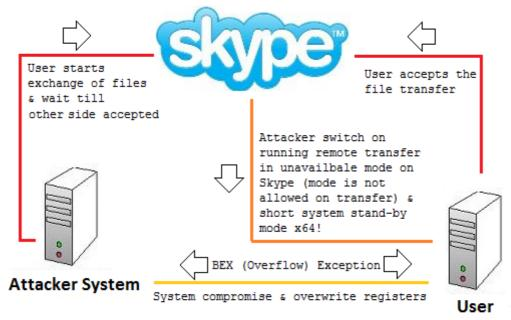
MEMORY CORRUPTION (POINTER) SKYPE EXPLOITATION (Local)



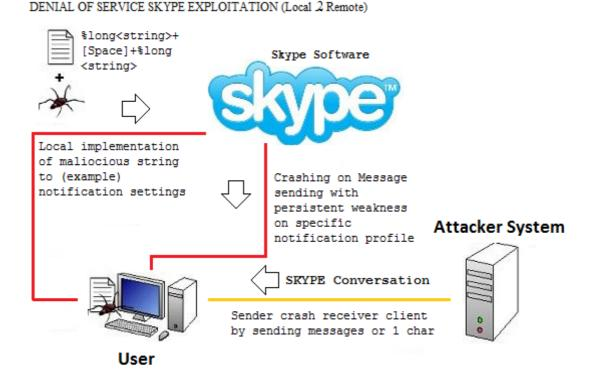
4.2.5

TRANSFER BUFFER OVERFLOW SKYPE EXPLOITATION (Remote)

SKYPE Conversation



4.2.4



5. Presentation of own detected 0 day Skype vulnerabilities

Now I will even explain how to exploit Skype and show everything that i found testing this software product. In total **5** vulnerabilities were found:

- 5.6 Skype v5.3.x v2.2.x v5.2.x – Denial of Service Vulnerability (Local to Remote)(+Video)(Linux,Windows & Mac) [Medium[-]

- 5.2 Skype 5.3.x 2.2.x 5.2.x - Persistent Software Vulnerability (Local & Remote)(Linux, Windows & Mac) [High[-]

 $-5.5 \ Skype \ v5.2.x \ and \ v5.3.x - Memory \ Corruption \ Vulnerability \ (Local) \ (+Video) \ (Linux, Windows \ \& \ Mac) \ [Medium]$

- 5.3 Skype v5.3.x - Transfer Standby Buffer Overflow Vulnerability (Remote) (Windows) [High]

- 5.1 Skype 5.3.x 2.2.x 5.2.x - Persistent Profile XSS Vulnerability (Local & Remote)(Linux, Windows & Mac) (+Video) [High]

OS Independent: 4 Vulnerabilities

I will explain the weaknesses individually and what impact they might have on the user. All my tests were recorded in a video session which is currently being processed for release.

Skype v5.3.x v2.2.x v5.2.x - Local Denial of Service Vulnerability (Map: 4.2.7)

First, the stable local & remote denial of service attack in Skype. As with other messengers, it is possible to allow for specific words Notify. Something called Highlight text in irc. For example if a notify on the word "Benjamin" is made, everytime this word is now used in a conversation the user gets notified. The function looks like this ...

skiper Skype™ - rm.01x		
Skype Contacts Conversation Call View Tools Help		
😋 🕶 -0x41	Skyne™ - Notification settions	× Close
Call cheaply to mobile phones and landlines	G skype Hotmedian settings	ings
L Contacts Contacts	IM notification settings	14:05
Q. Search	IM notifications will alert you when something new happens in this IM. The conversation window will blink in the taskbar or reopen if you have closed it.	14:05
Martin Kampshoff http://www.youtube.com/watch?v=e_f Thomas Pullen DasGewitter	🔘 Notify me	14:05 14:06
M	🔘 Do not notify me	14:06 14:06
Even the people who never frown event	Notify me only if these words are mentioned:	14:06 14:06
arazer		15:35 👻
auto225872	Enter single words separated by spaces.	•
flipdot-root		
Add a contact	OK Cancel	
Call phones		

Abbildung 1: Benachrichtigungskonfiguration or Notificationsettings

The steps to do so are the following ...

Notificationsettings => Input Field(Checkbox 3) => Input string => Save the words/strings => Check when a return or a receive is made on the stored words/strings => User Notification if word/string is found in the words/strings stored in the notification list

The stable denial of service vulnerability is detected on the windows & Mac OS version of Skype. The Bug is located in the notification module of the Skype client. The vulnerability allows an local attacker to crash the complete skype process via APPHang(application-hang) & APPCrash. The bug allows an local attacker to block the users message board by including on the savebox ...

%long<string>+[Space]+%long<string>

message. The input field of the notifification-option has no size restriction as maximum. After including the string into the application, it will never verify what is inside the notification option.

The result is in a stable denial of service: apphang & appcrash ... also after a restart because its saved with the account. The bug has a persistent weakness when including on a specific user profile. This can result in a stable denial of service vulnerability after the exchange of v-cards. When the user with the manipulated profile sends a message to me(receiver) the vulnerability crashes the client after receiving 1 character of text.

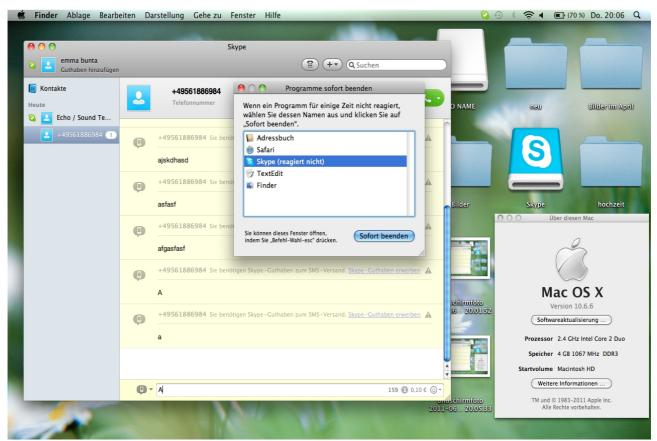


Abbildung 2: MacOS - Denial of Service Session (Software Crash Receiver)

Abbildung 3: MacOS - Denial of Service Session (Error Report #1)

			Fehlerbericht f ür Skype		
		-	nes Problems beendet. Im den Bericht an Apple zu senden. Diese Informationen werden anonyr	n erfasst.	
	Kommentare				
	Problemdetails un	nd Systemkor	figuration		
	Date/Time: OS Version: Architecture: Report Version:	2011-06-09 10.6.6 (B ×86_64) 20:06:57 +0200 Jild 10J567)		٥
	Command: Path: Version: Parent:		Skype/Skype.app/Contents/MacOS/Skype (5.1.0.968) 37]		
	PID: Event: Duration: Steps:		npling started after 2 seconds) sampling interval)		
	Pageins: Pageouts:	24 0	Programme sofort beenden		000 Über diesen t
	Process: Path: UID:	Skype [1 /Volumes 501	Wenn ein Programm für einige Zeit nicht reagiert, wählen Sie dessen Namen aus und klicken Sie auf "Sofort beenden".		C
	Thread 8f513d User stack: 16memcpy		📔 Adressbuch 🞯 Safari		
		opy + 303 opy + 84 (🞯 TextEdit		Mac O
	1longc	opy + 161 opy + 350	📽 Finder		Version 10.
	1longc 1longc 1longc	opy + 261 opy + 326 opy + 308			Softwareaktualisie
	1 operator				Prozessor 2.4 GHz Ir
		or new(unsi oc + 50 (ir			Speicher 4 GB 1067
	1 s	loc_zone_m zone_mallc large_mal	Sie können dieses Fenster öffnen, indem Sie "Befehl-Wahl-esc" drücken. Sofort beenden 42	1	Startvolume Macintosh
	Kernel stack:	1 mmap + 🔐	(III (ID3)2(CHI.D.U)(ID) [0X3/343010]		weitere informati
	9 lo_allint	rs + 302 [0: nt + 171 [0:			TM und © 1983-2011 Alle Rechte vorbe
? (Details ausblender			Nicht senden	An Apple senden

```
OS Version:
                                      10.6.6 (Build 10J567)
Architecture:
                                       x86_64
Report Version:
                                      7
                                       Skype
Command:
                                      /Volumes/Skype/Skype.app/Contents/MacOS/Skype
5.1.0.968 (5.1.0.968)
Path:
Version:
                                      launchd [87]
Parent:
PTD:
                                       184
Event:
                                       hang
                                      5.67s (sampling started after 2 seconds)
17 (100ms sampling interval)
Duration:
Steps:
Pageins:
                                       24
Pageouts:
                                       Ø
Process:
                                      Skype [184]
                                       /Volumes/Skype/Skype.app/Contents/MacOS/Skype
Path:
UTD:
                                       501
    Thread 8f513d4
                                            DispatchQueue 100
    User stack:
         16 __memcpy + 214 (in commpage [libSystem.B.dylib]) [0xffff0876]
             8 __longcopy + 303 (in commpage [libSystem.B.dylib]) [0xffff132f]
2 __longcopy + 84 (in commpage [libSystem.B.dylib]) [0xffff1254]
        2 __longcopy + 84 (in commpage [libSystem.B.dylib]) [0xffff1254]
1 __longcopy + 161 (in commpage [libSystem.B.dylib]) [0xffff12a1]
1 __longcopy + 350 (in commpage [libSystem.B.dylib]) [0xffff135e]
1 __longcopy + 261 (in commpage [libSystem.B.dylib]) [0xffff1305]
1 __longcopy + 326 (in commpage [libSystem.B.dylib]) [0xffff1346]
1 __longcopy + 308 (in commpage [libSystem.B.dylib]) [0xffff1344]
1 __longcopy + 137 (in commpage [libSystem.B.dylib]) [0xffff1344]
1 __longcopy + 137 (in commpage [libSystem.B.dylib]) [0xffff1289]
1 operator new[](unsigned long) + 17 (in libstdc++.6.dylib) [0x91f5f703]
1 operator new(unsigned long) + 36 (in libstdc++.6.dylib) [0x91f5f617]
1 malloc + 50 (in libSystem.B.dylib) [0x97548278]
```

😨 "C:\Program Files (x86)\Skype\Phone\Skype.exe" - WinDbg:6.11.0001.404 X86	— — X
File Edit View Debug Window Help	
Command	2 🛙
Parameter[1]: ffffffff Attempt to read from address ffffffff 0:000> g (3ac.2c8): Access violation - code c0000005 (!!! second chance !!!) eax=5bb4fb48 ebx=ff998ebb ecx=16ab3479 edx=0000252d esi=2b64719c edi=80fab9ef	*
eip=38c00053 esp=30440f40 ebp=6f9d8b0d iopl cs=0023 ss=002b ds=002b es=002b fs=0053 Skype	
0:000> g (3ac.2c8): Access violation - code c0000005 Skype funktioniert nicht mehr	
First chance exceptions are reported before This exception may be expected and handled. eax=55b4fb48 ebx=ff998ebb ecx=16ab3479 edx= eip=38c00053 esp=30440f40 ebp=6f9d8b0d iopl cs=0023 ss=002b ds=002b fs=0053 38c00053 ed01 int 1	
0:000> g (3ac.2c8): Access violation - code c0000005 Programm schließen	
eax=5bb4fb48 ebx=ff998ebb ecx=16ab3479 edx= eip=38c00053 esp=30440f40 ebp=6f9d8b0d iopl=0 nv up ei pl nz na po nc cs=0023 ss=002b ds=002b fs=0053 gs=002b efl=00010202 38c00053 cd01 int 1 0:000> qn	
ModLoad: 73960000 739b8000 C:\Windows\SysWOW64\winhttp.dll ModLoad: 73910000 7395f000 C:\Windows\SysWOW64\webio.dll (3ac.d38): Break instruction exception - code 80000003 (first chance) eax=7ef5b000 ebx=00000000 ecx=00000000 edx=77aff4e2 esi=00000000 edi=00000000 eip=77a7000c esp=0e44ff5c ebp=0e44ff88 iopl=0 nv up ei pl zr na pe nc cs=0023 ss=002b ds=002b fs=002b fs=0053 gs=002b efl=00000246 ntdl!!DbqBreakFoint:	
77a7000c cc int 3	
۲	Þ
0:031>	
Ln 0, Col 0 Sys 0: <local> Proc 000:3ac Thrd 031:d38 ASM OV</local>	VR CAPS NUM

Abbildung 4: Windows 7 - Denial of Service Session (Debugger - Unhandled Exceptions)

When you try to delete the string out of the "Notification Settings" the software also tries to check the input and crashes after execution of the module. The attack model is triggered by the following steps:

Schema: Notificationsettings => Input Field(Checkbox 3) => Input(unrestricted) => %long<string>+[Space] +%long<string> => Save the words/strings => Check when a return or a receive is made on the stored words/strings => Crash on every remote & local message on the profile (Exploitation)

The denial of service bug is vulnerable to Mac OS, Windows & the Linux version (+mobile) of Skype.

Skype 2.8.x, 5.3.x & 2.2.x – Persistent Software Vulnerability (Map: 4.2.3)

Now we have gotten a really nice bug that allows persistent remote script code inclusion directly into the Skype software. Months ago I started looking at the status messages and bars from Skype.

In my tests, I was looking for specific points in the software such as transmitted messages from embedded (inbound) services. When I got notified a few weeks ago about the new service manager for Skype,

I've been looking at this and made small function test. "So far so good I thought, nice piece of software." But when I logged off my account the status message changed to "The administrator has removed you from Skype Manager called "USER NAME "(HD output).

I had finally found what I'd been looking for. Then I naturally logged back onto Skype Service Manager. This time I tried to log on with different tags as my Skype user name, but that unfortunately didn't work because of security restrictions. "Okay." I thought to myself. "I can't do that yet." I logged into Skype Manager with a normal name and went to the profile names. There, I didn't try to log in with the user name again, but rather just tried to run an update. How perfectly it worked. The registration didn't work given that it had already been validated, but the update ran problemfree.

Unfortunately, you couldn't insert more than fifty characters due to the restriction from the update. Then, I began to try to inject different little scripts for tags and afterward just signed out of Skype Service Manager. At the login for the user name, I was left with filtered output.

Status Message: The Administrator has removed you from Skype Manager called ">"(DB Username output)

Okay, I had come as far as finding a form in Skype's software that allowed you to send a direct status update. The problem was that the software would filter a normal tag like, '>"<iframe src=http://www.vulnerability-lab.com>' itself. I then began to throw the scripts through different character encoding calculator applications (HTML, hex-url, base-64). When I was done, I tried all of the different encodings in the user name section. After a quick update, I logged out to see whether it worked, and saw this:

Okay, I had come as far as finding a form in Skype's software that allowed you to send a direct status update. The problem was that the software would filter a normal tag like, '>"<iframe src=http://www.vulnerability-lab.com>' itself. I then began to throw the scripts through different character encoding calculator applications (HTML, hex-url, base-64). When I was done, I tried all of the different encodings in the user name section. After a quick update, I logged out to see whether it worked, and saw this:

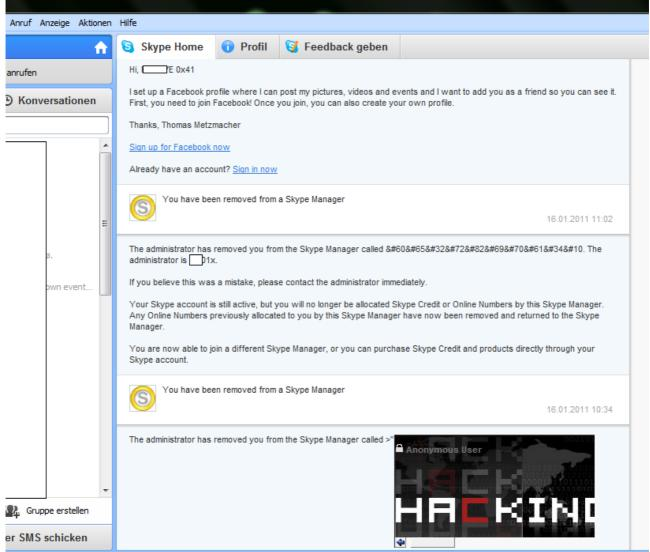


Abbildung 5: Execution of persistent script code on skypes statusbar message main module

Now it was possible to run scripts through updating the status in Skype with those underlying vulnerabilities. You simply cannot just ignore the status as it is permanently set in the menu. The security hole is also not just hinged upon something within the operating system. The weakness lies in the validation of the output of the status change, but also in the user name validation of the Skype Manager service. At the end of my tests it was clear, it didn't matter which service you let update your status with, you just had to find some type of correlating inbound service (usern- output) and you can run your favorite executables in the software.

Schema: Install => register => Login1 => register 2 => Check1 => Login2 => Change username input to Tag (Script Code HTML/JS) => Cancel Service => Redisplay in status message bar index (Exploitation)

PoC:

%3E%22%3C%69%66%72%61%6D%65%20%73%72%63%3D%68%74%74%70%3A%2F%2F %76%75%6C%6E%2D%64%62%2E%63%6F%6D%3E

Skype 2.8.x & 5.3.x - Persistent Profile XSS Vulnerability (Map: 4.2.2)

At least a second input validation vulnerability has been identified on the profile input/output of the Skype client software. The bug is located on the "myphone" profile input fields. The affected vulnerable output area is the active user preview were the script code get executed. The lab researcher Levent Kayan (noptrix) has discovered the vulnerability 2011-07-15 on vulnerability-lab.com. The security risk of the vulnerability is estimated as high(-) because exploitation requires to be listed on the active users preview section of the software.

	 Profile for ' 	'> <iframe name')"="" onload='</th><th>"alert(' src=""> • • ×</iframe>			
	•	"> <iframe "="" (beta)<="" src=" onload</th><th>d=alert('m00d')></th></tr><tr><th>me we called it in</th><th></th><th>📂 🗊</th><th>S Online</th></tr><tr><td>Con starts will be</td><td>Contact Inform</td><td>nation</td><td></td></tr><tr><td>1 million - Aser</td><td>Skype Name:</td><td>payl0ad</td><td></td></tr><tr><td>for the state of the</td><td>Full Name:</td><td></td><td></td></tr><tr><td>2 23</td><td>E-mail:</td><td>[</td><td>00</td></tr><tr><td>and the second second</td><td>Home Phone:</td><td>[</td><td></td></tr><tr><td></td><td>Office Phone:</td><td></td><td>64</td></tr><tr><td>pavload - Skype " td=""><td></td><td>·</td><td></td></iframe>		·	
Search through your contacts	Mobile Phone:	rame src=" onload-ale	ert(document.cookie)>		
	Personal Infor	mation			
🔇 *> <iframe td="" ="" €0.00="" 💿="" 🕒<=""><td>Contacts:</td><td>38 contact(s)</td><td></td></iframe>	Contacts:	38 contact(s)			
">					

Abbildung 6: Vulnerable Input Field of the Skype Profile Section

💁 * "> <iframe< th=""><th>src=" onload=al f</th><th>🛐 🛐 Skype Home 🕧 Profile 📑 Facebook</th><th></th></iframe<>	src=" onload=al f	🛐 🛐 Skype Home 🕧 Profile 📑 Facebook	
Call cheaply to m	obile phones and landlines	Learn how to use Skype	View help videos
L Contacts	(Recent		
Q. Search		News and alerts	(Show top contacts)
👤 😫 Echo / S	ound Test Service	2 Cupdate your mood message	
	me src=" onload="alert("n me src=" onload=alert("m0.		
2 0 juheised	Message from	n webpage	
🔔 💟 juheisec	A		s vi=[CS]v1 26A23E8D851D1C8C-4000010A401489A3[
2 juheisec	sc-	n webpage =CC=:CCY=:LC=en:TM=1310609195:TS=1296334022:TZ=:VER=0/5.3.0.120/0; pe-session=b25643a2f2d905679adf3b08d33e2c3c9fe9317f; skype-session-token	s_vi=[CS]v1 26A23E8D851D1C8C-4000010A401489A3[=28c580c875036ceeb62f176e10a66558351ab929
? 🔾 juheisec	sc-	=CC=:CCY=:LC=en:TM=1310609195:TS=1296334022:TZ=:VER=0/5.3.0.120/0; pe-session=b25643a2f2d905679adf3b08d33e2c3c9fe9317f; skype-session-token	s_vi=[CS]v1 26A23E8D851D1C8C-4000010A401489A3[=28c580c875036ceeb62f176e10a66558351ab929
2 Uneisec	sc-	=CC=:CCY=:LC=en:TM=1310609195:TS=1296334022:TZ=:VER=0/5.3.0.120/0;	s_vi=[CS]v1 26A23E8D851D1C8C-4000010A401489A3[=28c580c875036ceeb62f176e10a66558351ab929
2 D juheisec	sc-	=CC=:CCY=:LC=en:TM=1310609195:TS=1296334022:TZ=:VER=0/5.3.0.120/0; pe-session=b25643a2f2d905679adf3b08d33e2c3c9fe9317f; skype-session-token	s_vi=[C5]v1 26A23E8D851D1C8C-4000010A401489A3[=28c580c875036ceeb62f176e10a66558351ab929
2 Vuheisec	sc-	CC=:CCY=:LC=en:TM=1310609195:TS=1296334022:TZ=:VER=0/5.3.0.120/0; pe-session=b25643a2f2d905679adf3b08d33e2c3c9fe9317f; skype-session-token	s_vi=[CS]v1 26A23E8D851D1C8C-4000010A401489A3[=28c580c875036ceeb62f176e10a66558351ab929
2 Uneisec	sc-	CC=:CCY=:LC=en:TM=1310609195:TS=1296334022:TZ=:VER=0/5.3.0.120/0; pe-session=b25643a2f2d905679adf3b08d33e2c3c9fe9317f; skype-session-token	s_vi=[CS]v1 26A23E8D851D1C8C-4000010A401489A3[=28c580c875036ceeb62f176e10a66558351ab929
2 Uneisec	sc-	CC=:CCY=:LC=en:TM=1310609195:TS=1296334022:TZ=:VER=0/5.3.0.120/0; pe-session=b25643a2f2d905679adf3b08d33e2c3c9fe9317f; skype-session-token	s_vi=[CS]v1 26A23E8D851D1C8C-4000010A401489A3[=28c580c875036ceeb62f176e10a66558351ab929
2 Uneisec	sc-	CC=:CCY=:LC=en:TM=1310609195:TS=1296334022:TZ=:VER=0/5.3.0.120/0; pe-session=b25643a2f2d905679adf3b08d33e2c3c9fe9317f; skype-session-token	s_vi=[CS]v1 26A23E8D851D1C8C-4000010A401489A3[=28c580c875036ceeb62f176e10a66558351ab929
Add a contact	sc- sky	CC=:CCY=:LC=en:TM=1310609195:TS=1296334022:TZ=:VER=0/5.3.0.120/0; pe-session=b25643a2f2d905679adf3b08d33e2c3c9fe9317f; skype-session-token	s_vi=[CS]v1 26A23E8D851D1C8C-4000010A401489A3[=28c580c875036ceeb62f176e10a66558351ab929
	Create a group	CC=:CCY=:LC=en:TM=1310609195:TS=1296334022:TZ=:VER=0/5.3.0.120/0; pe-session=b25643a2f2d905679adf3b08d33e2c3c9fe9317f; skype-session-token	s_vi=[CS]v1 26A23E8D851D1C8C-4000010A401489A3[=28c580c875036ceeb62f176e10a66558351ab929

Abbildung 7: Hijack Skype Session Information via Persistent XSS

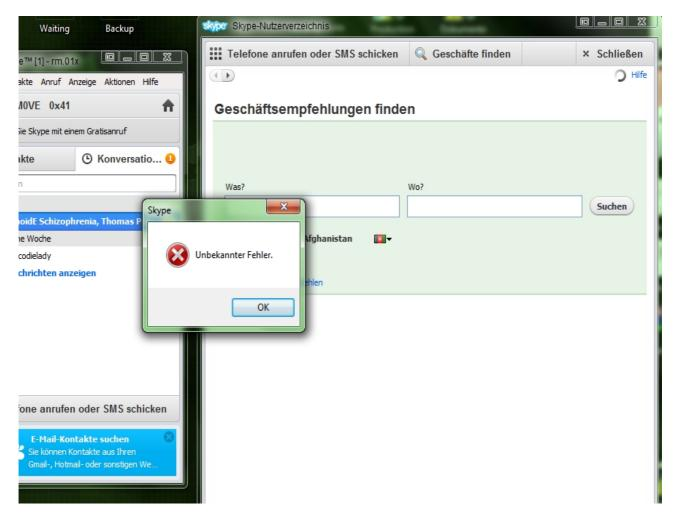
The vulnerability allows an remote attacker to implement malicious persistent script code over an input field (myphone) on the user profile settings. The successfully exploitation of the vulnerability allows an attacker to hijack customer sessions or can lead to malicious persistent script code execution over the review display listing of active users.

Schema: Install => Login => Change profile my-phone input (Script Code HTML/JS) => Save Input => Redisplay in active user preview (Exploitation)

PoC: "><iframe src=" onload=alert('mphone')>

Skype 5.2.x & 5.3.x – Pointer Vulnerability (Memory Corruption) (Map: 4.2.4)

After we found a non restricted input field on the directory request we have done some input tests. Benjamin K.M. Detected critical pointer vulnerability which is vulnerable to the Mac OSx & Windows version of Skype. The bug/vulnerability is located in 2 input forms of a unicode http search request to the Skype search directory server. The vulnerability allows an local attacker to crash the complete Skype process via an unknown unhandled software exception(memory-corruption).



After this unknown unhandled exception we tried to include different large inputs with chars like %, 0, A+

Beschäftsempfehlungen finden	Skype	
	ОК	
Was?	Wo?	

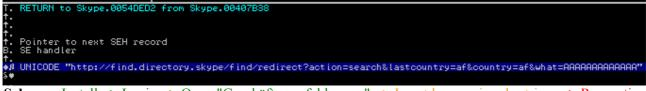
A short while later we got the following results on Mac OS version of the Skype client ...

Skype wurde unerwartet beendet.

Klicken Sie auf "An Apple senden", um den Bericht an Apple zu senden. Diese Informationen werden ano

Kommentare Problemdetails und Systemkonfiguration Skype [61833] Process: /Applications/Skype.app/Contents/MacOS/Skype Path: Identifier: com skype skype Version: 2.8.0.851 (2.8.0.851) Code Type: X86 (Native) Parent Process: launchd [166] 2010-10-04 21:31:44.063 +0200 Date/Time: Mac OS X 10.6.4 (10F569) OS Version: Report Version: 6 Interval Since Last Report: 2972437 sec Crashes Since Last Report: 1117 Per-App Interval Since Last Report: 2630855 sec Per-App Crashes Since Last Report: 2 Anonymous UUID: 2DCE5869-9F5B-46AD-950A-2295F0CBFC3A Exception Type: EXC_CRASH (SIGABRT) Exception Codes: 0x000000000000000, 0x000000000000000 Crashed Thread: 6 Application Specific Information: abort() called Thread 0: Dispatch queue: com.apple.main-thread 0x95747ef6 __kill + 10 0x95747ee8 kill\$UNIX2003 + 32 Ø libSystem.B.dylib 1 libSystem.B.dylib 2 libSystem.B.dylib 0x957da62d raise + 26 з libSystem.B.dylib 0x957f06e4 abort + 93 4 com.skype.skype 0x0023237f 0x1000 + 2298751 5 777 0xffffffff 0 + 4294967295 com.apple.CoreFoundation 0x93249faf _CFRunLoopRun + 2079 6 0x93249094 CFRunLoopRunSpecific + 452 7 com.apple.CoreFoundation com.apple.CoreFoundation 0x93248ec1 CFRunLoopRunInMode + 97 8 9 com.apple.HIToolbox 0x97db6f9c RunCurrentEventLoopInMode + 392 10 com.apple.HIToolbox 0x97db6d51 ReceiveNextEventCommon + 354 11 com.apple.HIToolbox
12 com.apple.AppKit 0x97db6bd6 BlockUntilNextEventMatchingListI 0x9477ea89 _DPSNextEvent + 847 0x9477e2ca - [NSApplication nextEventMatchin 0x9474055b - [NSApplication run] + 821 13 com.apple.AppKit 14 com.apple.AppKit 0x0021c5fb 0x1000 + 2209275 15 com.skype.skype 16 com.skype.skype 0x0021c81b 0x1000 + 2209819 com.skype.skype 0x00002cab 0x1000 + 7339 17 18 com.skype.skype 0x00002bd9 0x1000 + 7129 Thread 1: Dispatch queue: com.apple.libdispatch-manager 0x9570d942 kevent + 10 0 libSystem.B.dylib 0x9570e05c _dispatch_mgr_invoke + 215 0x9570d519 _dispatch_queue_invoke + 163 libSystem.B.dylib 1 2 libSystem.B.dylib 0x9570d2be _dispatch_worker_thread2 + 240 0x9570cd41 _pthread_wqthread + 390 0x9570cb86 start_wqthread + 30 3 libSystem.B.dylib 4 libSystem.B.dylib libSystem.B.dylib 5 Thread 2: 0x95715066 libSystem.B.dylib _semwait_signal + 10 Ø libSystem.B.dylib 0x95740c64 nanosleep\$UNIX2003 + 188 1

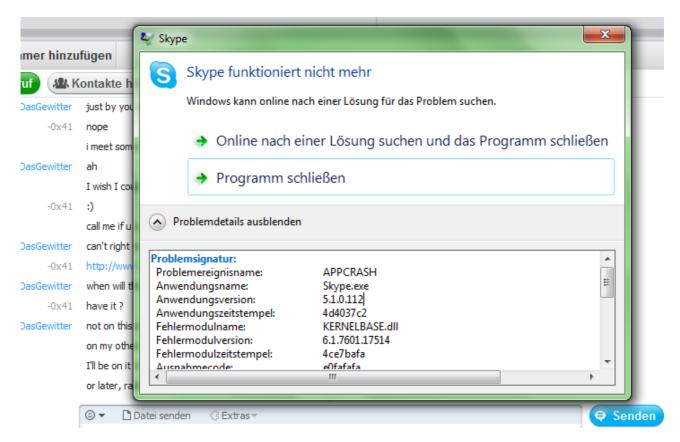
After a short look at the debugger we saw that the software was requesting the search directory with our large string inside. The content was too big to process & the client crashes after the input of the large unicode search string. When the user tries to dump the process the growing memory on the process freeze.

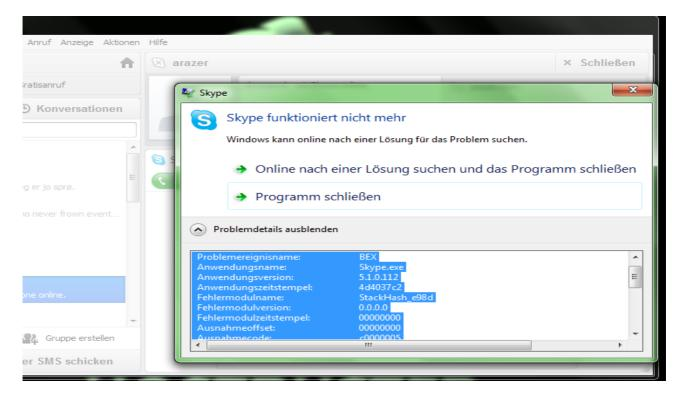


Schema: Install => Login => Open "Geschäftsempfehlungen" => Insert large uni-code string => Requesting Find Directory Server => AppCrash (Memory Corruption)

Skype 5.3.x – Transfer Buffer Overflow Vulnerability (Map: 4.2.5)

Next, I got busy testing transfers of data in different system modes. This means, for instance, someone sending a file to someone else while your status is set to Away. Then the files can't be sent or received, and are stuck in the query. Then the other user sets their status to Away. The data query is stopped between the messengers. When the user has sent a file and it goes into stand-by, upon awakening, the result is a remote buffer overflow on 32 and 64 bit versions of Windows 7.





We also recorded some pictures of the access violations around the local buffer overflow & BEX exceptions.

```
Σ
Command
                             C. NWINDOWS NOVSWOW 04 NCTEDSSP. UII
nouroau.
         0470000 04700000
(93c.ffc): Access violation - code c0000005 (first chance)
First chance exceptions are reported before any exception handling.
This exception may be expected and handled.
eax=9f5a4b35 ebx=c6033a85 ecx=498d7073 edx=0000023f esi=0f960b4e edi=ce4f34d9
eip=539202f4 esp=4f300f90 ebp=cbf6a527 iopl=0
                                                       nv up ei pl nz na po nc
cs=0023 ss=002b ds=002b es=002b fs=0053 gs=002b
                                                                    ef1=00010202
539202f4 cd01
                          int
                                  1
0:009> g
(93c.ffc): Access violation - code c0000005 (!!! second chance !!!)
eax=9f5a4b35 ebx=c6033a85 ecx=498d7073 edx=0000023f esi=0f960b4e edi=ce4f34d9
eip=539202f4 esp=4f300f90 ebp=cbf6a527 iop1=0
                                                       nv up ei pl nz na po nc
cs=0023 ss=002b ds=002b es=002b fs=0053 gs=002b
                                                                    ef1=00010202
539202f4 cd01
                          int
                                  1
0:009> g
(93c.ffc): Access violation - code c0000005 (first chance)
First chance exceptions are reported before any exception handling.
This exception may be expected and handled.
eax=9f5a4b35 ebx=c6033a85 ecx=498d7073 edx=0000023f esi=0f960b4e edi=ce4f34d9
eip=539202f4 esp=4f300f90 ebp=cbf6a527 iop1=0
                                                       nv up ei pl nz na po nc
cs=0023 ss=002b ds=002b es=002b fs=0053 gs=002b
                                                                    ef1=00010202
539202f4 cd01
                          int
                                  1
```

Schema: Install => Login => Startup Data Transfer => Unavailable Mode => Stand-by Mode => Re-activate => Buffer Overflow (BEX)

Skype does not allow to send transfer of files when the status is unavailable or busy. When the conversation is started & a user transfers a file & the receiver acknowledges the process ... He can switch when processing in another mode. By switching to the stand-by mode with your box the running transfer got held on the query with no reaction. The successful exploitation may result in a remote buffer overflow on both client sides.

6. Skype Security, Repsonse/Patch & Cooperation

First we want to talk about the respone/patch time-line and feedback that we got from the Skype security team. After our third submission we got forwarded to a security developer of the Skype. He was responsible for testing and verifying the bugs that we found. The process is described below to get a general idea of how things went.

Information Disclosure > Feedback/Response > Verification > Reproduce > Fix/Patch

To get an idea on how fast the whole proces was the general time line of the persistant software bug with a rating of high is shown below.

2011-07-10:Vendor Notification2011-07-11:Vendor Response/Feedback2011-07-12:Vendor Fix/Patch2011-07-15:Public or Non-Public Disclosure

This secon time-line shows the time-frame in which the persistent software vulnerability (OS idependent) with a rating of high was fixed.

2011-07-22:Vendor Notification2011-07-23:Vendor Response/Feedback2011-08-01:Vendor Fix/Patch2011-09-06:Public or Non-Public Disclosure

As you can see from the time-lines Skype has a very dedicated and fast working security team. They are most of the time able to reproduce bugs in a short timespan and often they can confirm the security issues within hours. When we submitted the first bug we got a fast response by the security team which had been able to recreate the bug within minutes. As pointed out earlier after third bug submission we got some help by a security developer of the skype team. He helped us on verification & confirmed 4 of our found (6) (detected) vulnerabilities with a short time-span.

After our submissions arrived skype security responded:

Skype v5.3.x v2.2.x v5.2.x – Local 2 Remote Denial of Service Vulnerability

This will be fixed in future releases.

Skype 2.8.x, 5.3.x & 2.2.x – Persistent Software Vulnerability

We will ensure the trusted admin attack vector is fixed.

Skype 2.8.x & 5.3.x - Persistent Profile XSS Vulnerability

Reported and fixed.

Skype 5.2.x & 5.3.x – Pointer Vulnerability (Memory Corruption) This will also be fixed in a future version.

Skype 5.3.x – Transfer Buffer Overflow Vulnerability

Skype has repeatedly failed to reproduce this issue based on the steps provided.

7. (Review) Security Session Videos

- 7.1 Skype (VoIP) Denial of Service Vulnerability.wmv [HD]
- 7.2 Skype (VoIP) Persistent Cross Site Scripting Vulnerability.wmv [HD]
- 7.3 Skype (VoIP) [Pointer Bug] Memory Corruption.wmv [HD]

8. Credits & Laboratory

The new Vulnerability-Lab is now live! We are certainly excited about this project and have much to work toward. The Vulnerability-Lab works very hard in bringing Europe and the world a great amount of information regarding vulnerabilities and urgent security advisories. If you are a vendor, Vulnerability-Labs can be an extremely valuable resource for information in detail about the current state of security for your software. Vulnerability-Lab is a research team that finds vulnerabilities, security holes, and bad security practices in software and applications, bringing this information to one site where vendors may be notified in a professional and timely manner.

The Vulnerability-Lab is comprised currently of eleven members who range from experts in the field of Information Security to managers of information and site content. All of these members, however, are greatly interested in security and is their primary concern. The research team releases, on average, 25-40 vulnerabilities a month, ranging from important to critical. The process of releasing vulnerabilities and advisories is always generally followed in a professional manner. Sensitive Information is censored and any contribution from third parties that may include or seem to encourage malicious or stolen content, or personal/group agendas is strictly forbidden. More information about this can be found in the FAQ. Not only does the Vulnerability-Lab provide advisories for software, but it also allows the customisation of these advisories down to particular vendors, types of vulnerabilities, dates, and even informative videos. If your goal is to only be notified of security holes in your software and to work with the researchers to have it patched, then this option is naturally available. However, collaboration amongst our team and with other teams and vendors is a priority, as education and knowledge always lie in the forefront.

Read our blog or join our forum if you would simply like to read more and keep up with the fastpaced world of information security and what is going on in our labs! Vulnerability-Lab is committed to bringing vulnerabilities to light and collaborating with researchers for the betterment of software and application security. If you are a member of a research team and would like to work with Vulnerability-Lab, send us an E-Mail including who you are and what you are interested in contributing. We also need sponsors! If you are a vendor or research team that would like to employ our services, we would be more than happy to oblige. Donations are, of course, also always welcome. This is a very dedicated and talented team of researchers and workers. Investing in the Vulnerability-Lab will help nurture both the security of your software as a vendor and also status of application and software security world-wide. Please contact us if you are interested sponsoring, benefits and internet prevention system projects for customers.

```
Contact: admin@vulnerability-lab.com
Support: support@vulnerability-lab.com
Research: research@vulnerability-lab.com
Submit Advisories: submit@vulnerability-lab.com
```

